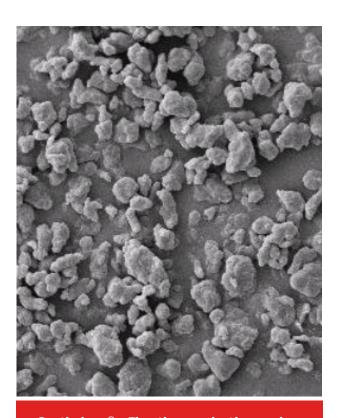


Coathylene® Polymer Powders

Fine Powder binder for cathode rings in alkaline batteries

Electrochemically inert – High specific area – No influence on resistivity

Coathylene® fine powders are manufactured for specific applications. Our unique manufacturing processes along with our long-term expertise enable the fine tuning of our products, making them highly suitable for demanding applications.



Coathylene® - Fine thermoplastic powders

A patented chemical process that produces additive-free fine thermoplastic polymer powders. Constantly developing new techniques producing new powders is at the heart of our company strategy. Our R&D and marketing teams focus on niche applications requiring highly technical content. Our market leadership is ensured by our Research and Development capabilities to meet Customer demands, the ability to adjust our products to their application needs.

Axalta Polymer Powders Switzerland is established in the market place as the leading source of polymer powders. The expertise of our manufacturing engineers and our quality control team makes us the premier supplier with a strong history of consistency in quality.

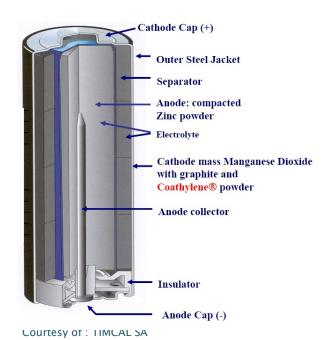


Coathylene® Polymer Powders

Coathylene® is used as a Binder in the cathode mass of alkaline batteries

Technical requirements for binders

- Electrochemical inert
- Free of ionic substances
- Free of metal traces
- Solid state material
- Long term binding capability
- No impact on resistivity
- Compatible with KOH
- Particle size in line with graphite and MnO₂
- High specific area
- Dust control properties
- Consistency in quality
- Easy handling and dosing
- Environment compatible
- Non hazard to health



Typical composition of the cathode

High Purity Manganese Dioxide: CMD or EMD	88.5 % – 89.5 %
Graphite : Timrex MD 25 (Timcal)	7 %
Binder: Coathylene®	0.5 % - 1.5 %
Electrolyte: KOH	3 %

Electrochemical reaction

$$Zn + 2 MnO_2 + H_2O \longrightarrow 2 MnO(OH) + ZnO$$

The binder is added to the formulation at the beginning of the blending step process. **A quantity of 0.5 up to 1,5** % weight can be added. No modification of the ratio MnO₂ // Graphite is necessary. The amount of KOH, also remains unchanged in respect to Graphite and MnO₂.



Coathylene® Polymer Powders

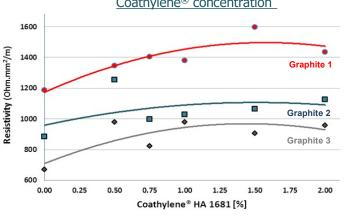
The main function of Coathylene®: Improved mechanical strength

Good cathode mechanical strength is one of the key factors in battery technology, as it determines production efficiency. By adding a small amount of Coathylene® the breaking force of the cathode can be increased dramatically.

The addition of 0.5 to 1.5 % of Coathylene® improves the breaking force of the cathode mass significantly (c.f. Graph 1) without reducing the electrical properties (c.f Graph 2). The improvement of the mechanical strength can reduce the scrap by more than 50%.

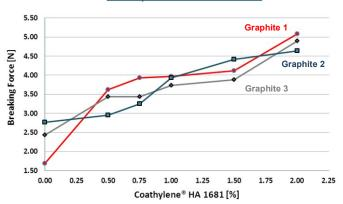
Graph 1: Evolution of breaking force versus

Coathylene® concentration



Graph 2: Evolution of resistivity versus

Coathylene® concentration



High Purity

Coathylene® grades are free from impurities, thus having no interference with the electrochemical system. Controlled purity and particle size distribution of Coathylene® powders make them an ideal binder and are a recognized highly efficient processing aide.

Coathylene® is a polyethylene powder of high purity and is therefore electrochemically inactive. Coathylene® has excellent chemical resistance against KOH in water. Coathylene® powders are made out of pure low density polyethylene that contains trace metals within the following limits:

Metal	Concentration [ppm]	
As	<1	
Мо	<1	
Sb	<1	
Cd	<1	
Со	<1	
Pb	<2	

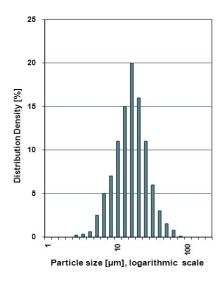
< 5 <1
-14
\$1
<1
<1

To ascertain the above mentioned statement an analysis has been carried out at the Swiss Federal Laboratories for Materials Testing and Research (EMPA) in April 2009.

Particle size distribution

A predominant factor of efficiency is the narrow particle size distribution of the powder.

The particle size distribution matches Manganese Dioxide and Graphite powder. Coathylene®'s controlled particle size ensures small binding bridges. (Larger particles tend to coat Manganese Dioxide with an insulating film). 1q of Coathylene® powder 1000's contains particles. **Providing** 1000's binding of bridaes.



The narrow particle size distribution produces sharp edges when pressing the tablets or rings and gives a regular and optimum capillarity. The regular capillarity allows the absorption of a constant electrolyte amount. This provides a constant conductivity and longer life.



Coathylene® Polymer Powders

Why is Coathylene® the preferred binder?

- ▶ Its particle size distribution matches MnO₂ and Graphite
- No interference with the electrochemical reaction
- Reduction of dust formation while blending
- Increases bulk density, improving compaction
- Reduces scrap by more than 50%, depending on the process
- Conductivity is maintained due to the low amount required
- Contributes to the porosity of the system, enhancing ions transport by liquid electrolyte
- Required when very fine graphite is used in the formulation

Overview of most common grades used as Battery binders*:

* Typical properties, not to be considered as specifications

Grade	Units	Coathylene® HA 1681	Coathylene® HA 2454
Polymer		LDPE	LDPE
Density	g/ml	0.916	0.924
Melting range	°C	98-113	106-119
Softening point	°C	70	91
Melt flow index (2,16kg/190°C)	g/10min	50-90	6-10
Water absorption (24h at 23°C)	%	0.01	0.01
Electrical dissipation factor		0.0003	0.0003
Elongation at break	%	220	470
Modulus of elasticity	MPa	140	230
Shore hardness (D)		36-40	45-49
Maximum particle size	μm	75	75
Average particle size	μm	12-22	12-22

The information provided herein corresponds to our knowledge on the subject at the date of its publication. This information may be subject to revision as new knowledge and experience becomes available. The data provided fall within the normal range of product properties and relate only to the specific material designated; these data may not be valid for such material used in combination with any other materials or additives or in any process, unless expressly indicated otherwise. The data provided should not be used to establish specification limits or used alone as the basis of design; they are not intended to substitute for any testing you may need to conduct to determine for yourself the suitability of a specific material for your particular purposes. Since Axalta cannot anticipate all variations in actual end-use conditions Axalta makes no warranties and assumes no liability in connection with any use of this information. Nothing in this publication is to be considered as a license to operate under or a recommendation to infringe any patent rights.

Copyright 2013, Axalta Coating Systems, LLC and all affiliates. The Axalta logo, Axalta™, Axalta Coating Systems™ and all products denoted with ™ or ® are trademarks or registered trademarks of Axalta Coating Systems, LLC and its affiliates. Axalta trademarks may not be used in connection with any product or service that is not an Axalta product or service